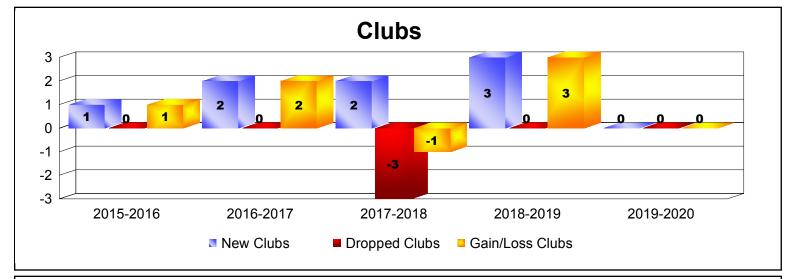
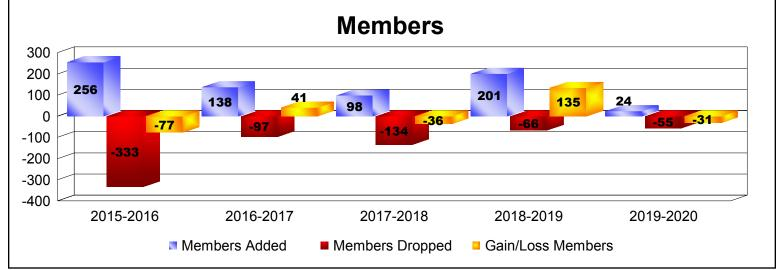
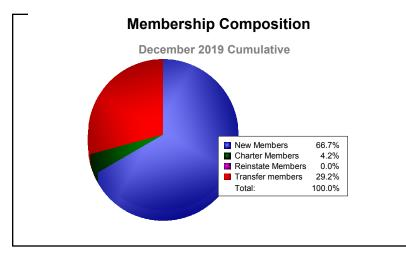
District 403 A3

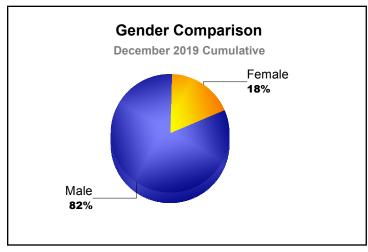
As of December 2019 Cumulative

Year	New Clubs	Dropped Clubs	Gain/ Loss Clubs	New Members	Charter Members	Reinstate Members	Transfer Members	Total Member Added	Total Members Dropped	Gain/ Loss Members
2015-2016	1	0	1	125	76	55	0	256	-333	-77
2016-2017	2	0	2	84	47	6	1	138	-97	41
2017-2018	2	-3	-1	48	46	4	0	98	-134	-36
2018-2019	3	0	3	79	100	19	3	201	-66	135
2019-2020	0	0	0	16	1	0	7	24	-55	-31
Average	2	-1	1	70	54	17	2	143	-137	6









MBR0065 Page 1 of 1 1/6/2020 4:34:56AM